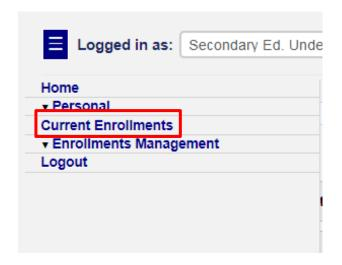
METP Field Experience Timesheet

All METP 101, 102, 201, 202, and 301 students will be required to log placement hours in the School of Education Assessment System. It is recommended that students add hours in the assessment system throughout the semester instead of waiting until the end to ensure an accurate record of field placement hours. Clinical Instructors will need to log in to the assessment system to confirm these hours. It is also recommended that clinical instructors confirm hours throughout the semester. Below are steps for **students** on how to successfully log field placement hours in the assessment system.

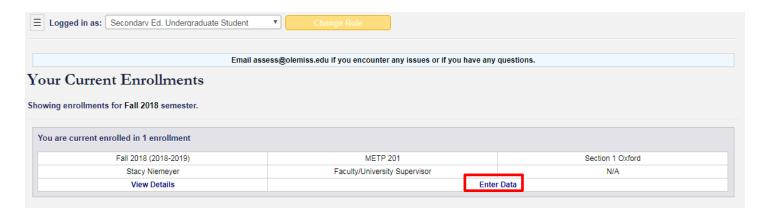
Students: Steps for logging field placement hours in the Assessment System



Log into the SOE Assessment System.

https://olemiss.edu/depts/educati on/assessment/login.php

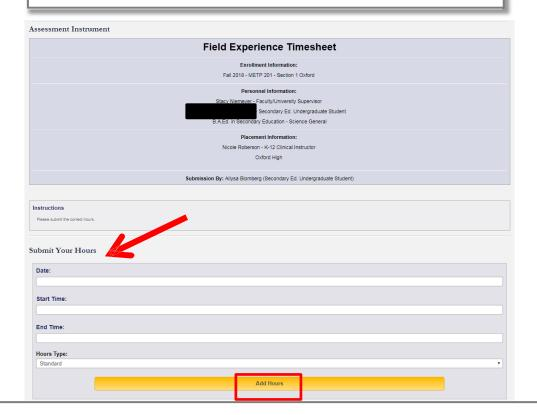
Click "Current Enrollments" in the Navigation Menu.



On your "Current Enrollments" page your METP course section should be listed. Click "Enter Data" for METP 101, 102, 201, 202, or 301.



On the "Enter Data for Enrollment Page" scroll down to the heading "Assessment Instruments," and click the "Submit" button to the right of "Field Experience Timesheet."



On the "Field Experience Timesheet" page, scroll down to the heading "Submit Your Hours." Enter the Date, Start Time, and End Time for every set of field placement hours accumulated. Click "Add Hours" to submit the field placement hours. Students should continue to complete this same process every time they add hours. Field placement hours will begin to record at the bottom of the timesheet.